



EXTREME LOW VF SCHOTTKY RECTIFIER

Voltage

20-40 V

Current

1 A

Features

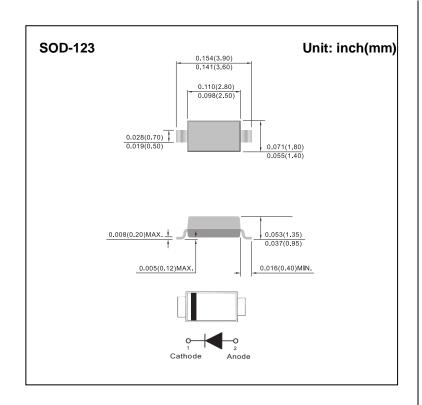
- Ultra low forward voltage, low power loss
- Fast switching speed
- Surface mount package
- Ultra thin profile package for space constrained utilization
- Lead free in compliance with EU RoHS 2011/65/EU directive
- Green molding compound as per IEC61249 Std. . (Halogen Free)

Applications

- Low voltage rectification
- Reverse polarity protection
- Low power consumption applications

Mechanical Data

- Case: Molded plastic, SOD-123
- Terminals: Solderable per MIL-STD-750, Method 2026
- Approx. Weight: 0.00037 ounces, 0.0104 grams



Maximum Ratings (T_A=25°C unless otherwise noted)

PARAMETER		SYMBOL	SBA120AS	SBA120AS SBA130AS		UNIT	
Maximum repetitive peak reverse vo	V_{RRM}	20	30	40	V		
Maximum rms voltage		V_{RMS}	14 21		28	V	
Maximum dc blocking voltage	V_R	20	30	40	V		
Maximum average forward rectified current		I _{F(AV)}	1				
Peak forward surge current : 8.3ms single half sine- wave Superimposed on rated load		I _{FSM}	10				
Typical thermal resistance	(Note 2)	R _{eJC}	100			°C/W	
	(Note 1)	$R_{ hetaJA}$	510				
Operating junction temperature range		T _J	-55 to +150				
Storage temperature range		T _{STG}	-55 to +150				

Electrical Characteristics

PARAMETER	SYMBOL	TEST CONDITION		SBA120AS		SBA130AS		SBA140AS		LINUT
				TYP.	MAX.	TYP.	MAX.	TYP.	MAX.	UNIT
Forward voltage	V _F	I _F = 10mA	T _J =25 °C	0.22	-	0.22	-	0.23	-	V
		$I_F = 0.5A$		0.35	-	0.36	-	0.39	-	
		I _F = 1A		-	0.45	-	0.47	-	0.51	
		$I_F = 10mA$	T _J =125 °C	0.09	-	0.1	-	0.1	-	V
		I _F = 0.5A		0.27	-	0.3	-	0.33	-	
Reverse current (Note 3)	I _R	V _R = 10V	T _J =25°C	7.5	-	5.9	-	3.6	-	μА
		V _R = 20V		-	100	10	_	4.2	-	
		$V_R = 30V$		-	-	-	100	6.1	-	
		$V_R = 40V$		-	-	-	_	-	100	
		V _R = 20V	T _J =125 °C	3.2	-	2.2	-	1.2	-	mA
		$V_R = 30V$		-	-	3.9	-	1.7	-	
		$V_R = 40V$		_	_	_	_	2.3	_	

Note: 1. Mounted on a FR4 PCB, single-sided copper, mini pad.

- 2. Mounted on a FR4 PCB, single-sided copper, with 100cm² copper pad area.
- 3. Short duration pulse test used to minimize self-heating effect.





TYPICAL CHARACTERISTIC CURVES

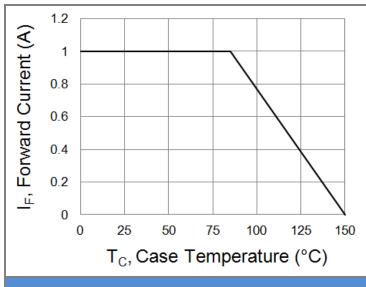


Fig.1 Forward Current Derating Curve

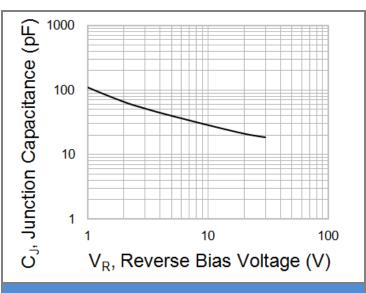


Fig. 2 Typical Junction Capacitance

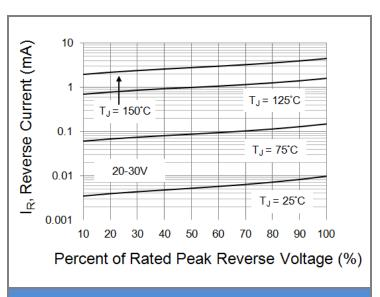


Fig.3 Typical Reverse Characteristics

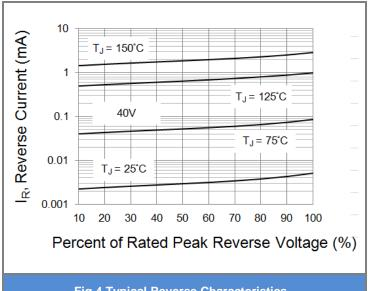
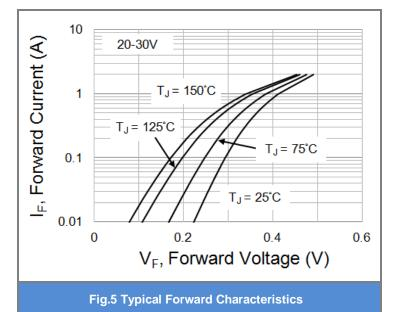
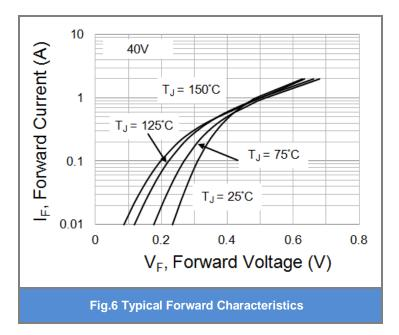


Fig.4 Typical Reverse Characteristics









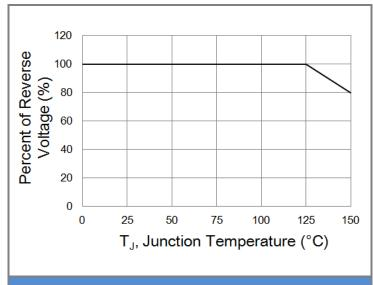


Fig.7 Operating Temperature Derating Curve

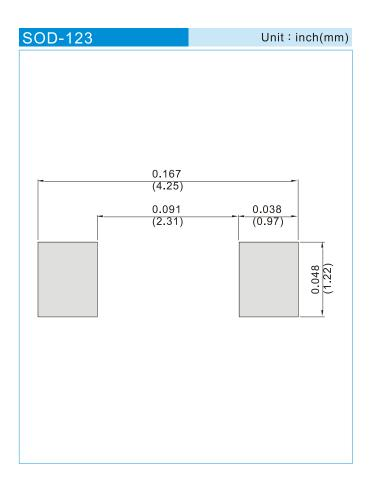




Part No Packing Code Version

Part No Packing Code	Package Type	Packing Type	Marking	Version	
SBA120AS_R1_00001	SOD-123	3K pcs / 7" reel	A7	Halogen free	
SBA120AS_R2_00001	SOD-123	10K pcs / 13" reel	A7	Halogen free	
SBA130AS_R1_00001	SOD-123	3K pcs / 7" reel	B7	Halogen free	
SBA130AS_R2_00001	SOD-123	10K pcs / 13" reel	B7	Halogen free	
SBA140AS_R1_00001	SOD-123	3K pcs / 7" reel	C7	Halogen free	
SBA140AS_R2_00001	SOD-123	10K pcs / 13" reel	C7	Halogen free	

Mounting Pad Layout







Disclaimer

- Reproducing and modifying information of the document is prohibited without permission from Panjit International Inc..
- Panjit International Inc. reserves the rights to make changes of the content herein the document anytime without notification. Please refer to our website for the latest document.
- Panjit International Inc. disclaims any and all liability arising out of the application or use of any product including damages incidentally and consequentially occurred.
- Panjit International Inc. does not assume any and all implied warranties, including warranties of fitness for particular purpose, non-infringement and merchantability.
- Applications shown on the herein document are examples of standard use and operation. Customers are responsible in comprehending the suitable use in particular applications. Panjit International Inc. makes no representation or warranty that such applications will be suitable for the specified use without further testing or modification.
- The products shown herein are not designed and authorized for equipments requiring high level of reliability or relating to human life and for any applications concerning life-saving or life-sustaining, such as medical instruments, transportation equipment, aerospace machinery et cetera. Customers using or selling these products for use in such applications do so at their own risk and agree to fully indemnify Panjit International Inc. for any damages resulting from such improper use or sale.
- Since Panjit uses lot number as the tracking base, please provide the lot number for tracking when complaining.