



SURFACE GENERAL PURPOSE RECTIFIER

Voltage

200~1000 V

Current

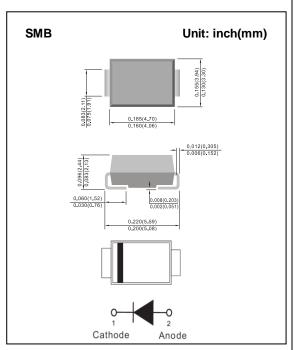
3 A

Features

- Plastic package has Underwriters Laboratory Flammability Classification 94V-O
- For surface mounted applications in order to optimize board space
- Easy pick and place
- Glass passivated junction
- Lead free in compliance with EU RoHS 2011/65/EU directive
- Green molding compound as per IEC61249 Std. . (Halogen Free)

Mechanical Data

- Case: SMB package
- Terminals: solder plated, solderable per MIL-STD-750, Method 2026
- Weight: 0.0032 ounces, 0.092 grams



Maximum Ratings And Electrical Characteristics (T_A=25°C unless otherwise noted)

PARAMETER		SYMBOL	S3DA	S3GA	S3JA	S3KA	S3MA	UNIT
Maximum repetitive peak reverse voltage		Vrrm	200	400	600	800	1000	V
Maximum rms voltage	age V _{RMS} 140 280 420 560 700		700	V				
Maximum dc blocking voltage		VR	200	400	600	600 800 1000		V
Maximum average forward rectifi	ed current	IF(AV)			3		Α	
Peak forward surge current: 8.3 sine-wave superimposed on rate	_	IFSM 200		Α				
Maximum forward voltage at 3A		VF	1.1			V		
Maximum dc reverse current at rated dc blocking voltage		lr	1			μΑ		
Typical junction capacitance Measured at 1MHz and applied V _R =4V		Сл	35			pF		
Typical thermal resistance	(Note 1)	$R_{\theta JA}$	135					
	(Note 2)	$R_{ heta JC}$	11				°C/W	
	(Note 2)	$R_{ heta JL}$	14					
Operating junction temperature r	ange	TJ	-55 to +150		•	°C		
Storage temperature range		Тѕтс	-55 to +150			°C		

Note: 1. Mounted on a FR4 PCB, single-sided copper, mini pad.

2. Mounted on a FR4 PCB, single-sided copper, with 100cm² copper pad area





TYPICAL CHARACTERISTIC CURVES

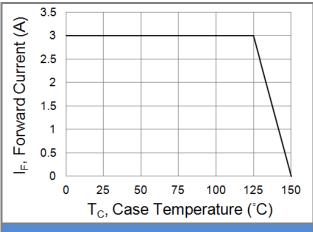


Fig.1 Forward Current Derating Curve

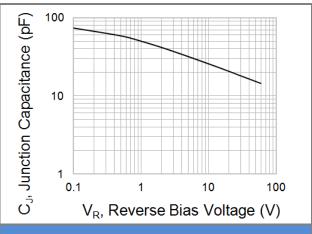


Fig.2 Typical Junction Capacitance

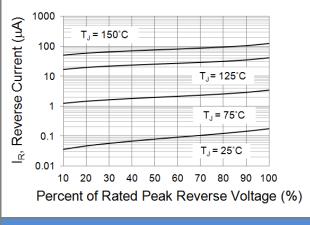


Fig.3 Typical Reverse Characteristics

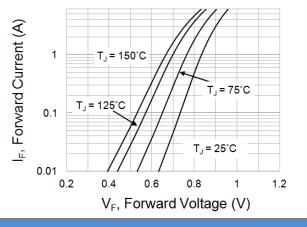


Fig.4 Typical Forward Characteristics

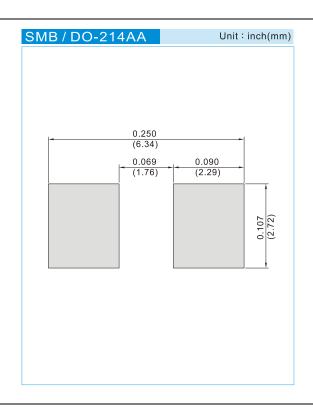




Part No Packing Code Version

Part No Packing Code	Package Type	Packing Type	Marking	Version	
S3DA_R1_00001	SMB	0.5K pcs / 7" reel	S3DA	Halogen free	
S3DA_R2_00001	SMB	3K pcs / 13" reel	S3DA	Halogen free	
S3GA_R1_00001	SMB	0.5K pcs / 7" reel	S3GA	Halogen free	
S3GA_R2_00001	SMB	3K pcs / 13" reel	S3GA	Halogen free	
S3JA_R1_00001	SMB	0.5K pcs / 7" reel	S3JA	Halogen free	
S3JA_R2_00001	SMB	3K pcs / 13" reel	S3JA	Halogen free	
S3KA_R1_00001	SMB	0.5K pcs / 7" reel	S3KA	Halogen free	
S3KA_R2_00001	SMB	3K pcs / 13" reel	S3KA	Halogen free	
S3MA_R1_00001	SMB	0.5K pcs / 7" reel	S3MA	Halogen free	
S3MA_R2_00001	SMB	3K pcs / 13" reel	S3MA	Halogen free	

Mounting Pad Layout







Disclaimer

- Reproducing and modifying information of the document is prohibited without permission from Panjit International Inc..
- Panjit International Inc. reserves the rights to make changes of the content herein the document anytime without notification. Please refer to our website for the latest document.
- Panjit International Inc. disclaims any and all liability arising out of the application or use of any product including damages incidentally and consequentially occurred.
- Panjit International Inc. does not assume any and all implied warranties, including warranties of fitness for particular purpose, non-infringement and merchantability.
- Applications shown on the herein document are examples of standard use and operation. Customers are
 responsible in comprehending the suitable use in particular applications. Panjit International Inc. makes no
 representation or warranty that such applications will be suitable for the specified use without further testing or
 modification.
- The products shown herein are not designed and authorized for equipments requiring high level of reliability or relating to human life and for any applications concerning life-saving or life-sustaining, such as medical instruments, transportation equipment, aerospace machinery et cetera. Customers using or selling these products for use in such applications do so at their own risk and agree to fully indemnify Panjit International Inc. for any damages resulting from such improper use or sale.
- Since Panjit uses lot number as the tracking base, please provide the lot number for tracking when complaining.